


#### RENOLIT ALKORPLAN VOGUE/TOUCH/CERAMICS/2000/3000

Reinforced pool membrane for on site lining





RENOLIT ALKORPLAN makes your dreams come true.

Our pool liners convert even the most modest pool into the centre of attraction in your garden, regardless of its size or its location

**RENOLIT ALKORPLAN** and its many options help you create a unique and exclusive setting for your enjoyment.

With RENOLIT ALKORPLAN

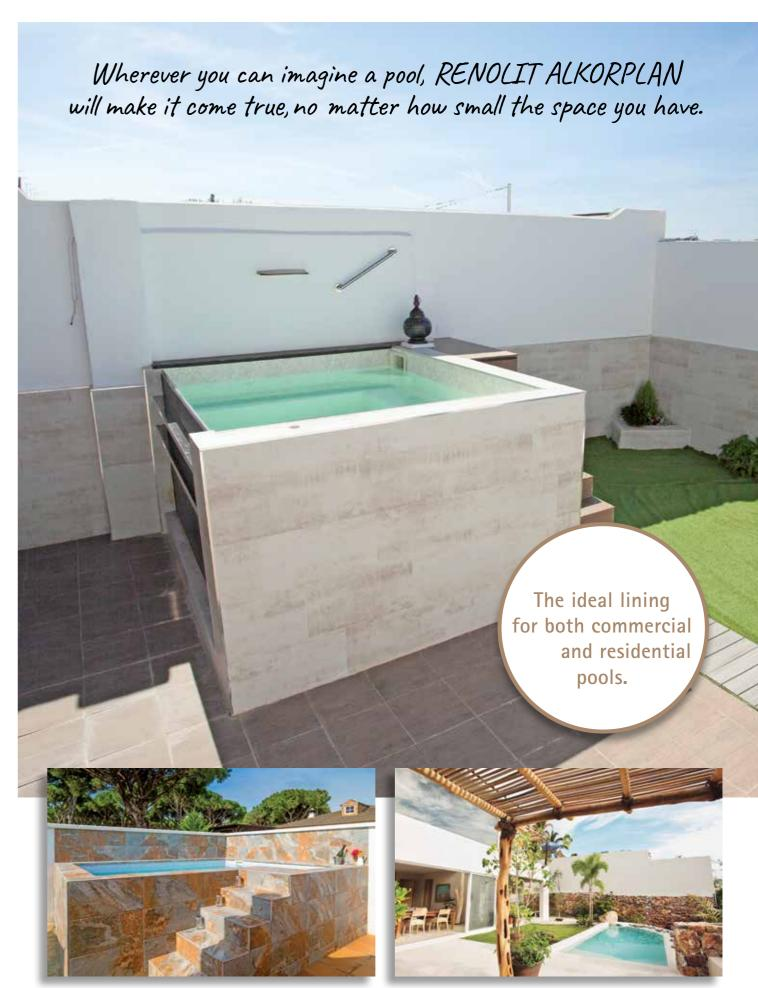
this won't happen ...!

No matter what your garden looks like RENOLIT ALKORPLAN allows you to create a unique, customised area just for you.

## Large pools or tiny pools ...

# Many hotel pools, Olympic pools or • It can be installed on any surface. aquatic park pools in Europe have · Clean installation, with no noise and in half RENOLIT ALKORPLAN liners installed in them, as apart from requiring minimum the time it takes to install other liners. • It requires practically no maintenance. · No matter the size and shape of the pool.


## **RENOLIT** ALKORPLAN adapts to your needs



RENOLIT ALKORPLAN RENOLIT ALKORPLAN 4



RENOLIT ALKORPLAN allows you to enjoy your pool in peace, without worrying about leaks.



**RENOLIT ALKORPLAN** is the perfect liner for rooftop pools, basement pools or any place where there are cracks or micro pores that could cause dampness, water leaks or flooding.







## Reinforced membrane ranges for all tastes ...











THICKNESS 1,5 mm

mm

THICKNESS

GUARANTEE 10 years WATERTIGHTNESS



RENOLIT ALKORPLAN 8

 $2_{mm}$ 

# RENOLIT ALKORPLAN VOGUE 2022





35717416


If you are looking for comfort and design in your home, why don't you do it in your pool as well?

35717417













# RENOLIT ALKORPLAN TOUCH







# Reinforced liner with exclusive 3D designs and prints, inspired by nature

You will turn your home into a haven of design and character


**RENOLIT ALKORPLAN TOUCH** is the first reinforced membrane with a heavily riven stone finish. At 2mm thick it is the strongest and most resistant liner in the market.

The imaginative design of the liner makes it the most appropriate element for adding

The imaginative design of the liner makes it the most appropriate element for adding a personal note to your pool and making your home a unique place.

The **TOUCH** liners emulate nature through adding a simulated stone finish to exotic baths, adding personality and singularity to the pools in which they are used, making each pool unique.

You will have a unique and exclusive pool!



23 RENOLIT ALKORPLAN RENOLIT ALKORPLAN 24


















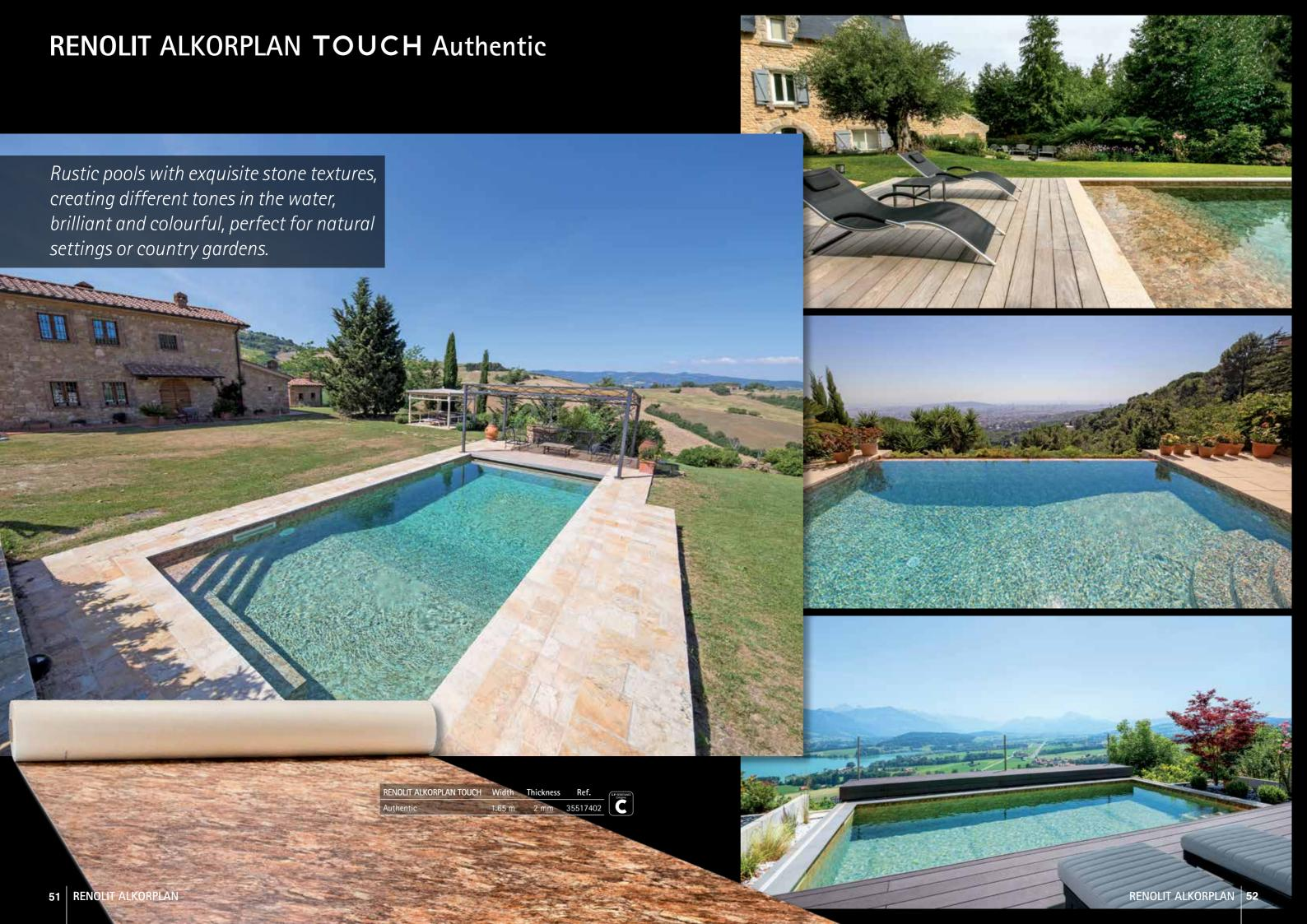


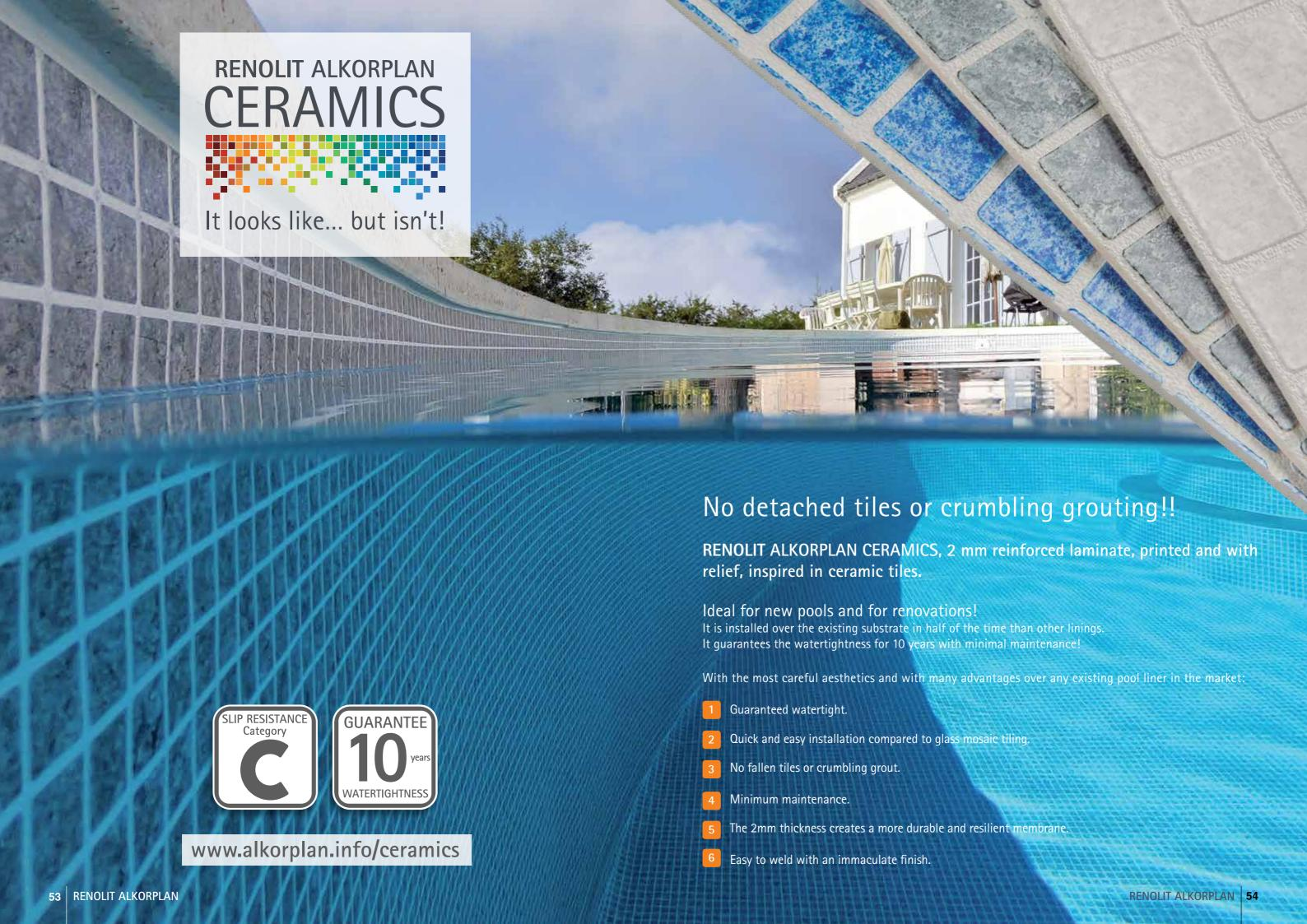
















# RENOLIT ALKORPLAN CERAMICS Selene










## RENOLIT ALKORPLAN CERAMICS Etna









# RENOLIT ALKORPLAN CERAMICS Atenea







### **RENOLIT ALKORPLAN2000 White**




### **RENOLIT ALKORPLAN2000 Sand**







## **RENOLIT ALKORPLAN2000 Light Blue**



#### **RENOLIT ALKORPLAN2000 Adriatic Blue**





## **RENOLIT ALKORPLAN2000 Light Grey**

## **RENOLIT ALKORPLAN2000 Dark Grey**







#### RENOLIT ALKORPLAN2000 Caribbean Green





Although the installation of RENOLIT ALKORPLAN is fast and easy, it should always be installed by qualified professionals to ensure a completely watertight finish.





#### RENOLIT ALKORPLAN3000 Persia Blue



#### **RENOLIT ALKORPLAN3000 Persia Sand**





## **RENOLIT** ALKORPLAN3000 Bysance Blue

## **RENOLIT ALKORPLAN3000 Carrara**











### **RENOLIT ALKORPLAN3000 Marble**

#### **RENOLIT ALKORPLAN3000 Platinum**

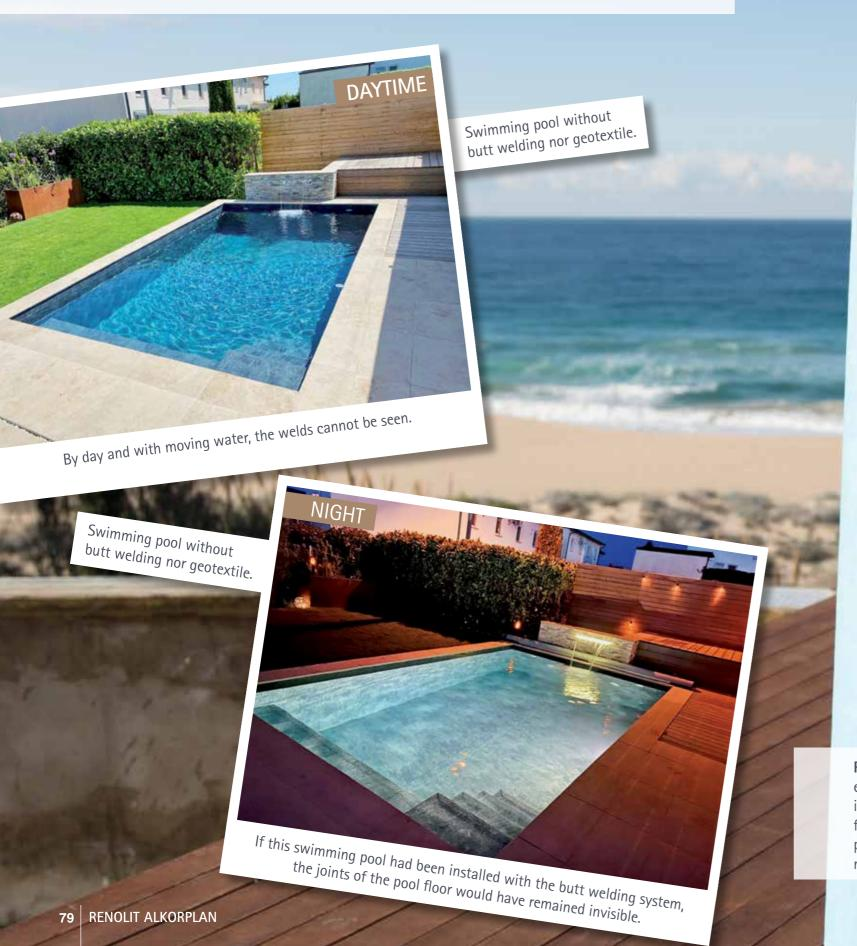






#### **Butt welding**

RENOLIT recommends the butt welding technique on the pool floor on VOGUE, TOUCH and CERAMICS membranes for an impeccable finish of your pool. From an aesthetic point of view, the butt welding technique ensures the joints are practically invisible, especially in swimming pools lined with **RENOLIT** ALKORPLAN VOGUE, RENOLIT ALKORPLAN TOUCH or RENOLIT ALKORPLAN CERAMICS membranes.



NOT ALL **GEOTEXTILES ARE** THE SAME!!

## NOT **ALL GEOTEXTILES ARE** THE SAME!!

RENOLIT ALKORPLUS geotextile is made of blue polypropylene, which is rot-proof, and always marked with the RENOLIT ALKORPLUS brand.

#### Advantages:

- 1) The fungicide treatment prevents the proliferation of bacteria under the membrane.
- 2 The geotextile disguises any small imperfection that may exist in the structure of the substrate under the membrane.
- Adds a much more comfortable feel for the bather.
- 4 Helps to maintain the temperature of the
- 5 Plays a key role in the butt welding system.

The **RENOLIT ALKORPLAN** geotextile is one of the essential elements for the butt welding.

geotextile is an RENOLIT ALKORPLAN exclusive RENOLIT fungicide felt that is installed under the membrane to protect it from any irregularities that the surface of the pool may have and make the bathers steps more comfortable.

Width (m)
1.50 *
1.65
2.00

<sup>\*</sup>Specific for butt welding.

#### Advice for preserving your RENOLIT ALKORPLAN liner



#### Carry out a daily test to ensure the the chlorine level is 1ppm and that the pH is between 7.0–7.6

If you disinfect your swimming pool with chlorine or with a salt electrolysis machine it is essential than the level of the chlorine is 1ppm and the pH level is between 7.0 and 7.6.

If you disinfect with bromide the level should be 1ppm and the pH level between 7 and 8. Excessive use of bromide can cause the liner to become brown in colour.



#### If the pool has a salt chlorinator you must add stabilizer at the beginning of the season

The chlorine generated by the saline electro chlorinator is stronger than normal chlorine.

To dilute add 30ppm of a isocyanuric acid stabilizer at the beginning of the swimming pool season and check daily that level of chlorine at 1ppm and the pH between 7.0 and 7.6.

If your saline electro chlorinator does not have a RedOx cholrine controller you should use a measuring guage. Even if your pool is equipped with an automatic Redox control it is necessary to manually check the chlorine on a very regular basis (daily).

This prevents the chlorinator producing more chlorine than neccesary, which could bleach the liner and irritate eyes.





#### It is necessary that the TA level is maintained between 100 and 175ppm

TA (total alkalinity) represents the water's capacity for neutralising acids. A balanced TA level keeps pH from fluctuating and getting out of control. A TA level under 100 ppm turns water corrosive. Damage to the liner would be irreversible.

We recommend checking the PA level weekly or after rainfall.





### Protect your swimming pool in summer and winter and do not empty it

Swimming pools are built to be full of water. They should not be left empty for long periods of time.

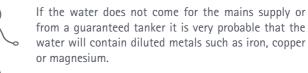
In the summer keep the water level constant.

In winter protect skimmers and filter systems against frost. Ask a pool specialist for the best winter treatment to keep the water in perfect condition the following season. Above all cover the swimming pool in winter.






#### Water from wells, or of unknown origin should be analysed and, if necessary, treated before it is used to fill or top up the pool



These minerals can react with the chemical products and produce stains on the liner.

If this happens ask a specialist to carry out a treatment with **RENOLIT ALKORPLUS Antistain**.







#### No chemical products should come into direct contact with the liner

The correct and safest way of introducing any chemical product into the swimming pool is by using the skimmer with the circulation pump working.

If it is powder, granules or liquid and it is required to be put directly into the swimming pool, it must be diluted before in a bucket of water, and poured into different areas of the swimming pool. The circulation pump must always be in use to prevent concentration of a product in one area.

Avoid the use of floating dispensers because they can spend too much time in the same position and can bleach the liner.







#### Do not use chemical products which contain copper

Always read the level of the composition of the chemical products that you use, especially those for algae.

Some anti-algae products contain copper sulphate, these should be avoided.

Use anti- algae with a quaternary ammonia base. These are the best products for your hair and your skin. If by accident you have used a product containing copper, you should apply **RENOLIT ALKORPLUS Antistain.** 







#### Avoid a build up of dirt and calcareous deposits on the waterline

The lacquer that protects the **RENOLIT ALKORPLAN** laminate will repel dirt; however, low maintenance and high bathing loads will accelerate the build up of waterline deposits.

Regular cleaning of the waterline with **RENOLIT ALKORCLEAN**® applied with a sponge or cloth will prevent the build up of grease and scale and avoid permanent staining.







#### Never use abrasive tools or aggressive cleaning products

Do not use aggressive chemical products or cleaning equipment, such as solvents; brushes with wire or stiff bristles; and abrasive pads or cloths that will damage the membrane. The liner is coated with a protective lacquer which is stain and dirt resistant, however it may be damaged if cleaned with abrasive materials or solvents

**RENOLIT ALKORCLEAN®** is an ideal and efficient cleaner for your liner. It may be ordered though your Swimming Pool Specialist.





# RENOLIT ALKORPLAN VOGUE

If you are looking for comfort and design in your home, why don't you do it in your pool as well?

www.alkorplan.info/vogue



UK sales RENOLIT Ibérica s.A. c/o G.G. Tomkinson Ltd. The Willows, Pattenden Lane Marden, Kent TN12 9QJ – UK Phone: +44 7387 158288 e-mail: Jb@jbinlimbo.co.uk

This document substitutes and annuls any other that has been previously published on the same subject. The colours shown in this catalogue can vary from the original.

RENOLIT reserves the right to change colours and designs.

www.renolit.com/swimmingpool www.alkorplan.info

